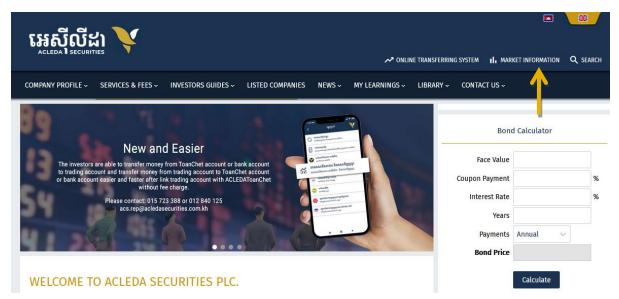
## Key method for easy to check "MARKET INFORMATION"

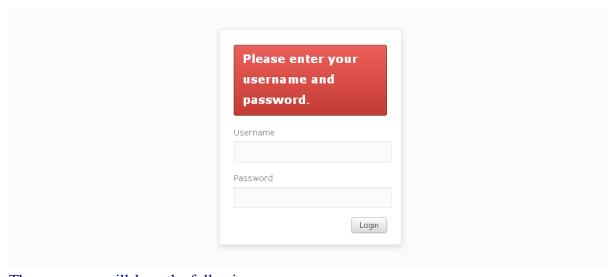
ACLEDA Securities provided special choice for local and overseas client/investor check and monitor real time trading data included relation of data and information in Cambodia Securities Exchange through mobile phone, IPAD, Tablet and computer that connect internet.

## **Key point:**

- 1- Client/investor have trading account at ACLEDA Securities. Open trading account at ACLEDA Securities free of charge.
- 2- Register using "MARKET INFORMATION" program (Free of charge) at ACLEDA Securities.
- 3- Go to website <u>www.acledasecurities.com.kh</u> then click on **MARKET INFORMATION** button



3-1 Program will show the screen for enter User name and Password that provided by ACLEDA Securities and then click Login button

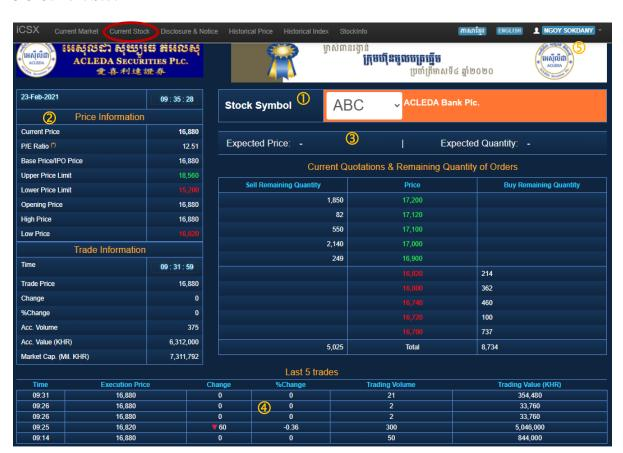


Then program willshow the following screen:

3-2 Current Market: Indicate the stock symbol (name of issue company) the Bid price, Ask price, Last price, High price and Trading volume of the issuers on the Cambodia Securities Exchange.



#### 3-3 Current Stock



# **OStock Symbol**

Stock Symbol show about the abbreviation name of stock issue company. In case that have many issuers, the client/investor can select as need.

#### **2**Price Information

<b>Current Price</b>	=16,880	Show the current trading price
P/E Ratio	=12.51	Show the ratio for valuing a company that measures its
		current share price relative to its per-share earnings
Base price/IPO Price=16,880		Show the previous day's closing price
<b>Upper Price Limit</b>	=18,560	Show base price $16,880 \times 1.10 = R18,560^{(1)}$
		(Client/investor can not place order over than R18,560)
<b>Lower Price Limit</b>	=15,200	Show base price $16,880 \times 90\% = R15,200^{(1)}$
		(Client/investor can not place order lower than R15,200)
Opening price	=16,880	Show the matching price in the Opening session(09:00)
High price	=16,880	Show the highest matching price
Low price	=16,820	Show the lowest matching price

<sup>(1)</sup> Cambodia Securities Exchange set daily base price shall keep between at ±10%

## **3 Current Quotations & Remaining Quantity of Orders**

**Expected Price**: show the expected price that will match in Opening session and Closing

session.

**Expected Quantity**: show the expected quantity of stock trading that will match in Opening

session and Closing session.

In this market information show the Sell Remaining Quantity and Buy Remaining Quantity only five line price priority.

**Sell Remaining Quantity** show the unexecution client/investor in sales order request.

-	Sell Remaining Quantity 1,850	price per share isR17,200
-	Sell Remaining Quantity 82	price per shareis R17,120
-	Sell Remaining Quantity 850	price per shareis R17,100
-	Sell Remaining Quantity 2640	price per shareis R17,000
-	Sell Remaining Quantity 249	price per shareis R16,900

Buy Remaining Quantity show the unexecution client/investor in bid order request.

-	Buy Remaining Quantity 214	price per shareis R16,820
-	Buy Remaining Quantity 362	price per shareis R16,800
-	Buy Remaining Quantity 460	price per shareis R16,740
-	Buy Remaining Quantity 100	price per shareis R16,720
-	Buy Remaining Quantity 677	price per shareis R16,700

## Note: Principle of Auction

- trading shall be executed through a single price and multiple price auction
- Priority of buy and sell orders

#### **1. Price**

- The lower sell order have priority over higher sell order
- The higher buy order have priority over lower buy order
- o 2. Time
  - In case of the same price orders, the orders received earlier have priority over the orders received later

#### **Execution Information**

**Trading day** : start from Monday to Friday except public holidays.

**Trading Session**: starts from 08:00am to 03:00pm.

**Matching times** :

- o Trading from 08:00 09:00 AM is using Single price auction method that execution will be at 09:00AM(Opening Session).
- o Trading from 09:00AM − 02:50PM is using Multiple price auction method that execution will be match immediately when the highest bid price could matches the lowest offer price (Continuous Auction Session)
- $\circ$  Trading from 02:50 PM 03:00 PM is using Single price auction method that execution will be at 03:00PM(Closing Session)

## **Example:** Please see the show in the picture

	Last 5 trades								
Time	Execution Price	Change	%Change	Trading Volume	Trading Value (KHR)				
09:31	16,880	0	0	21	354,480				
09:26	16,880	0	0	2	33,760				
09:26	16,880	0	0	2	33,760				
09:25	16,820	▼ 60	-0.36	300	5,046,000				
09:14	16,880	0	0	50	844,000				

At 09:25AM have executed quantity 300 with execution price R16,820 and price changed fell down R60 compare to yest previous transaction, the change in percent -0.36 with the trading value R5,046,000.



At 09:26AM have no execution, so the system didn't show any data

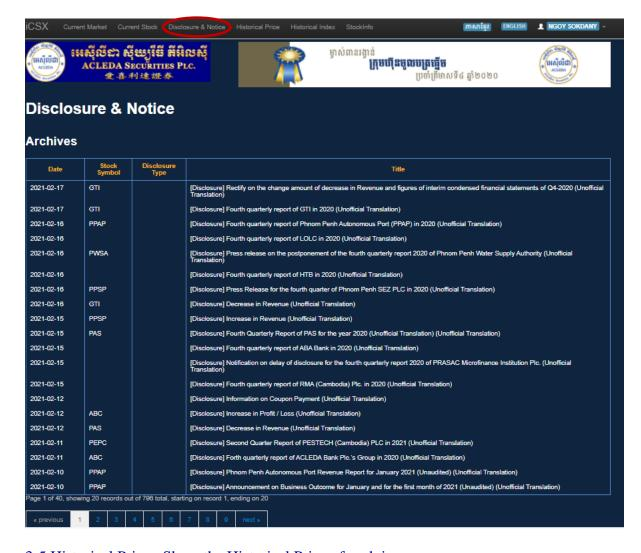
At 09:26AM have executed quantity 2 with execution price R16,880 and price change was stable compare to previous transaction, the change in percent was stable too with the trading value R33,760.

Client/investor shall keep monitor execution information as picture above until 03:00PM as time that market close.

### **SLog out program**

When the client/investor stop check this real time trading data, they must click on their name that show in english language at the top then click logout. In case that do not follow this procedure, the system will not allow to login again for 15minutes afterthat time client/investor can re-login system.

## 3-4 Disclosure & Notice: View financial report of all issuer company



## 3-5 Historical Price: Show the Historical Price of each issuer company



#### 3-6 Historical Index: Shows the historical index of the market



# 3-7 StockInfo: show the stock information and financial information of each issuer company



ACLEDA Securities provide up to date information for client's success